
You just need one fund



Motilal Oswal Asset Allocation Passive Fund of Fund - Aggressive

THINK EQUITY THINK MOTILAL OSWAL



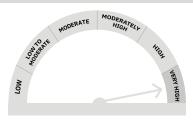
Name of the scheme

Motilal Oswal Asset Allocation Passive Fund of Fund -Aggressive (An open ended fund of funds scheme investing in passive funds)

This product is suitable for investors who are seeking*

- To generate long term growth/capital appreciation by offering asset allocation
- Investment solution that predominantly invests in passive funds such as ETF/Index Funds of equity and equity related instruments (domestic as well as international), fixed income and Gold.

Scheme Riskometer



Benchmark Riskometer 50% Nifty 500 TRI + 20% S&P 500 TRI (INR) + 10% Domestic Price of Gold + 20% Nifty 5 Yr Benchmark G-Sec Index



Investors understand that their principal will be at Very High risk

^{*}Investors should consult their financial advisers if in doubt about whether the product is suitable for them.

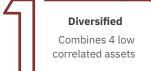
Motilal Oswal Asset Allocation Passive Fund of Fund - Aggressive

What is Asset Allocation and its benefit

Asset Allocation means dividing an investment portfolio into different asset classes, such as equities, bonds, commodities and alternative investments. According to a research, among factors like market timing, stock selection, etc. Asset allocation was a major contributor (91.5%) in driving volatility over the long term.

Source: Brinson, Hood, Beebower. "Determinants of Portfolio Performance". Financial Analysts Journal. July-August 1986; Brinson, Singer, Beetbower. "Determinants of Portfolio Performance II: An Update". Financial Analysts Journal. May-June 1991. Excerpt from the paper on 'The potential benefits of diversification' by Goldman Sachs

Key attributes of the Fund









***Strategy Performance**

Period	1 Year	3 Year	5 Year	7 Year	10 Year	15 Year
Returns	27.1%	14.7%	16.9%	14.8%	14.1%	13.9%
Volatility	6.8%	8.7%	11.6%	10.6%	10.0%	10.0%

Performance Source/Disclaimer: MOAMC Research. Index Values – www.niftyindices.com, MOAMC; Gold Prices – FactSet/ICICI; Performance Data as of close of 31-May-2009 to 31-May-2024. * denotes custom index, 'Asset Allocation – Aggressive' is simulated using target weight - 50% Nifty 500 TRI, 20% Nifty 5yr Benchmark G-sec Index, 20% S&P 500 TRI (INR) & 10% to Gold. The custom index is periodically reviewed for weight rebalancing. All performance data in INR. Hypothetical performance results may have many inherent limitations and no representation is being made that any investor will, or is likely to achieve the performance similar to that shown. The above graph/table is used to explain the concept and is for illustration purpose only. It should not be used for development or implementation of any investment strategy. Past performance may or may not be sustained in future.

Funds diversified across



Motilal Oswal Nifty 5 yr Benchmark G Sec ETF



Commodity

ICICI Prudential Gold ETF



Domestic Equity

Motilal Oswal Nifty 500 Fund



International Equity

Motilal Oswal S&P 500 Index Fund

The funds mentioned above are used to explain the concept. The fund may or may not be part of our portfolio/strategy/schemes. The above infographic is used to explain the concept and is for illustration purpose only and should not be used for development or implementation of an investment strategy

*Strategy SIP Returns (SIP Amount of ₹ 10,000/- per month)

Description	1 Year	3 Years	5 Years	7 Years	10 Years
Returns	27.8%	18.1%	18.2%	16.5%	15.1%
Amount Invested	1,20,000	3,60,000	6,00,000	8,40,000	12,00,000
Market Value	1,37,303	4,69,728	9,44,145	15,13,127	26,40,896

Source/Disclaimer- MOAMC Research. Data as of close of 31-May-2024. * denotes custom index, 'Asset Allocation – Aggressive' is simulated using target weight - 50% Nifty 500 TRI, 20% Nifty 5yr Benchmark G-sec Index, 20% S&P 500 TRI (INR) & 10% to Gold. The custom index is periodically reviewed for weight rebalancing. For SIP returns, monthly investment of INR 10,000/- invested on the first business day of every month. The above is for illustration purpose only. The SIP amount, tenure of SIP, expected rate of return are assumed figures for the purpose of explaining the concept of advantages of SIP investments. The actual result may vary from depicted results depending on scheme selected. It should not be construed to be indicative of scheme performance in any manner. The above are not scheme SIP returns, but simulation of custom index SIP returns. Past performance may or may not be sustained in future.

About Motilal Oswal Asset Allocation Passive Fund of Fund- Aggressive



Type of Scheme

An open ended fund of fund scheme investing in passive funds

Lumpsum and SIP- Rs 500 & in multiples of Re.1/- thereafter



Investment Objective

To generate long term growth/capital appreciation by offering asset allocation investment solution that predominantly invests in passive funds such as ETF/Index Funds of equity and equity related instruments (domestic as well as international), fixed income and Gold.

However, there can be no assurance or guarantee that the investment objective of the scheme would be achieved



Inception date

12th March 2021



Total Expense ratio

Regular - 0.64% Direct - 0.14% (TER of underlying 0.36%)

Minimum application amount



Exit Load: 1%- If redeemed on or before 15 days from the date of allotment. Nil- If redeemed after 15 days from the date of allotment



Fund Manager

Mr. Rouhak Shah (Equity and Gold)

Mr. Rakesh Shetty (Debt)



As of May 31, 2024. www.motilaloswalmf.com

Motilal Oswal Asset Allocation Passive Fund of Fund - Aggressive Performance

	1 Year			3 Year	Since Inception		
	CAGR (%)	Current Value of Investment of ₹ 10,000	CAGR (%)	Current Value of Investment of ₹ 10,000	CAGR (%)	Current Value of Investment of ₹ 10,000	
Scheme	25.6	12,571	13.4	14,573	14.1	15,313	
Customised Benchmark^	26.4	12,646	14.9	15,160	15.8	16,026	
Nifty 50 TRI	22.9	12,302	14.4	14,991	14.8	15,582	
NAV (₹) Per Unit (15.3133: as on 31-May-2024)		12.1816	10.5080		10.0000		

Source/Disclaimer: MOAMC; Data as of 31-May-24. The NAV per unit shown in the table is as on the start date of the said period. Past performance may or may not be sustained in the future. Performance is for Regular Plan Growth Option. Different plans have different expense structure. Mr. Rouhak Shah is the Fund Manager since Aug 02, 2022 and he manages 2 schemes of Motilal Oswal Mutual Fund. Mr. Rakesh Shetty is the Fund Manager for Debt component since Nov 22, 2022 and he manages 32 schemes of Motilal Oswal Mutual Fund. Sow Nifty 500 TRI + 20% S&P 500 TRI (INR) + 10% Domestic Price of Gold + 20% Nifty 5 Yr Benchmark G-Sec Index

Other Schemes Managed by Fund Manager

Name of Fund Manager: Rakesh Shetty								
	1 Year		3 Year		5 Year			
	Scheme Return (%)	Benchmark Return (%)		Benchmark Return (%)		Benchmark Return (%)		
Motilal Oswal S&P BSE Enhanced Value ETF#	96.9	98.2	-	-	-	-		
Motilal Oswal S&P BSE Enhanced Value Index Fund#	93.8	98.2	-	-	-	-		
Motilal Oswal Nifty 200 Momentum 30 ETF#	67.3	68.0	-	-	-	-		
Motilal Oswal Ultra Short Term Fund	6.0	7.8	4.4	6.3	4.4	6.2		
Motilal Oswal Nifty 5 Year G-Sec Fund of Fund	6.3	6.8	-	-	-	-		
Motilal Oswal Nifty 5 year Benchmark G-Sec ETF (Formerly known as Motilal Oswal 5Year G Sec ETF)	6.3	6.8	4.8	5.2	-	-		
Note: Rakesh Shetty manages 32 schemes of Motilal Oswal Mutual Fund.								

Source/Disclaimer: MOAMC, Data as of 31-May-24.#Only the Debt component is managed by Rakesh Shetty. Past performance may or may not be sustained in the future. Performance is for Regular Plan Growth Option. Different plans have different expense structure. In case the number of schemes managed by a fund manager is more than six, performance data of top 3 and bottom 3 schemes managed by fund manager has been provided herein. Period for which scheme's performance has been provided is computed basis last day of the month-end preceding the date of advertisement.

